Economic and Social Commission for Western Asia

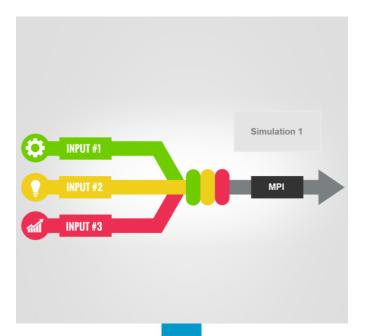
Simulating MPI





3+ Simulation Types

Simulation 2

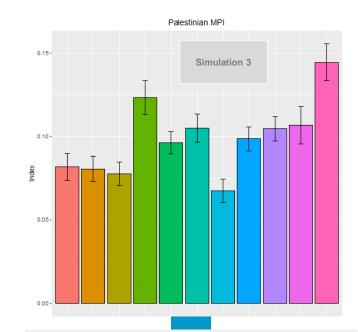


- Apply a positive/negative shock on the raw microdata
- Compute the MPI after shock (Lebanon Case)

 Decide on the MPI reduction target

Output 3

 Optimization identifies the best intervention channels and levels (Lebanon & Tunisia Cases)



 Relate the aggregate MPI change to macroeconomic changes (Iraq & Palestine Cases)

Simulation 1 – Nowcasting Data The Case of Lebanon

Methodological Concept

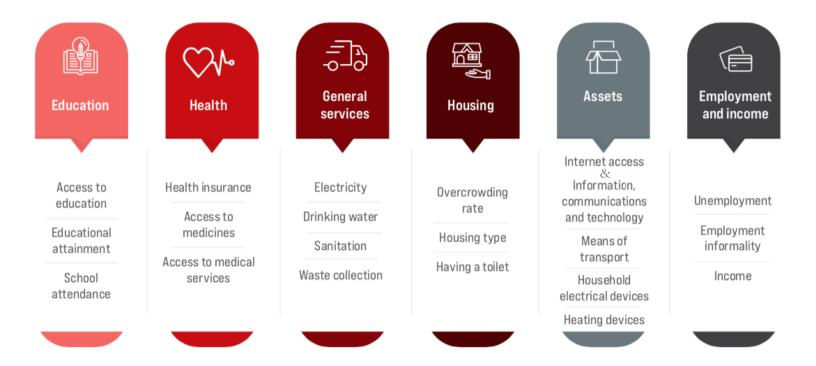
- This tool can be used to predict the effect of social policies, which constitute a positive shock, as well as the effects of negative shocks such as the COVID-19 pandemic, on MDP
- The exercise is based on the Monte Carlo method. This is because the shocks are (generally) not deterministic: even though we can estimate the total intensity of the shock (percentage of people attained), we cannot determine the exact concerned people. We thus resort to randomness to study the 'average' behavior of this shock.

Background Computations

- We present two models:
 - The first is a bit simplistic, offering only a uniform shock (completely random) on the set of concerned households.
 - The second model can be qualified as more realistic, generalizing the first model, as it targets the shock according to deprivation scores.

Proposed Framework

Using the latest Labor Force and Household Living Conditions Survey (LFHLCS, 2019) for Lebanon, population-representative at the governorate level, we developed a framework (FW) to measure the Multidimensional Poverty Index (MPI) at both the national and subnational levels.



Note: The weights are equal between and within dimensions.

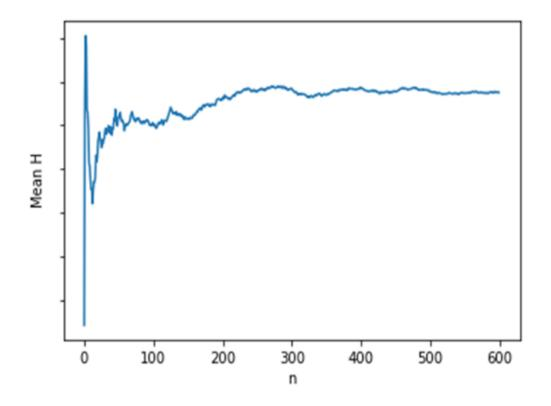
Impoverishment in details

Dimension (weight)	Indicator (weight)	Shock	Deprived If	
Seducation (weight=1867%)	LF01 Access to Education (weight=33.33%)		HH is deprived if there is no school public, private, elementary, complementary and secondary) within a 10 minutes walk distance	
	Example 2 - Educational Attainment (weight=33.33%)		HH is deprived if all members aged 20+ are either: Not enrolled, Illiterate, Read and write, Pre-school, Elementary, Intermediary	
	LF03 - School Attendance (weight=33.33%)	3 mg	HH is deprived if any member aged 5-19 is not attending school (excluding members who completed secondary)	
🕏 Health (weight=18.67%)	CLF04 - Health Insurance (weight=33.33%)		HH deprived if any HH member has no health insurance coverage (excluding domestic workers - no data)	
	EFUST - Access to Medicines (weight=33.33%)	3mg	HH deprived if any HH member needs regular medication and can't afford it (excluding domestic workers - no data)	
	C LF06 - Access to Medical Services (weight=33.33%)	2mz	HH deprived if any HH member needs medical services and can't afford it (excluding domestic workers - no data)	
© General Services (weightञ6.67%)	CLF07 - Electricity (weight=25%)	2 Ma	Deprived if HH has no access to electricity or a generator	
	CLF08 - Drinking Water (weight=25%)		Deprived if HH uses non-improved drinking water or HH uses bottled water and not improved service water	
	(IF09- Sanitation (weight=25%)		HH is deprived if there is no access to improved drainage technique	
	(CLF10 - Waste Collection (weight=25%)	Z.M.z	HH is deprived if garbage is not disposed in containers or disposed of in containers inside the building which are emptied once a week or less	
🕏 Housing (weight=18.67%)	CLFII - Overcrowding rate (weight=33.33%)		HH is deprived if there are more than 2 persons aged 10+ per room	
	(ILF12 - Housing type (weight=33.33%)		Deprived if the housing situation fits at least one of the following conditions: (i) home is a place other than a stand-alone house or apartment ; (ii) area is less than 30m2 ; (iii) it has a non-permanent floor	
	(ILF13 - Having a toilet (weight=33.33%)		HH is deprived if HH has no toilet in dwelling	
📚 Assets and Property (weight=18.67%)	CLFI4 - Internet Access and ICT (weight=25%)	2m2	HH is deprived if it has no internet access and has neither a phone (fixed phone or cell phone), computer, iPad, TV, DVD, satellite dish	
	CLF15 - Means of transport (weight=25%)	2 Mg	HH is deprived if it has neither a car nor a motorcycle and do not have access to public transportation (40min)	
	IF16 - Household electrical devices (reduced list) (weight=25%)	2m2	HH is deprived if it has neither a fridge, washing machine, air conditioner nor any water heater	
	LF17 - Heating devices (weight=25%)	3mz	HH deprived if it has no heating other than charcoal	
SEmployment and	CLF18- Unemployment (ANY) (weight=33.33%)	2mlz Zwył	HH deprived if all HH members, aged 20+, are unemployed or underutilized or discouraged	
	CLF19 Employment Informality (ALL) (weight=33.33%)		HH deprived if all HH member, aged 20+, are informally employed	
	(LF20 - Income (2019) (weight=33.33%)	3 miles	HH is deprived if adjusted income for children and economies of scale is less than 386,000 LBP	

	Negative Shock Magnitude		Source and date of latest estimation	
Indicator	(additional increase)			
	Lebanese	Non Lebanese		
School Attendance (among Vulnerable HHs)	15%	35%	Unicef, June 2021	
Access to Medication	47%	57%	WFP, June 2020	
Access to Medical Services	27%	32%	WFP, June 2020	
Internet Access and ICT	8.39%	9.155%	2021 (WFP Report June 2020 + 1SD)	
Means of Transport	5.7%	6.375%	2021 (WFP Report June 2020 + 1SD)	
Domestic Livelihood Assets / Household Electrical Devices	6.83%	10.08%	2021 (WFP Report June 2020 + 1SD)	
Heating Assets/Devices	8.72%	11.97%	2021 (WFP Report June 2020 + 1SD)	
Unemployment	1.1%		ILO, May 2020	
Electricity	45%		Imagery analysis, Aug 2021	
Waste Collection	33%		News reports, Aug 2021	
Income	Increase the 2019 poverty line to the CPI-adjusted poverty line		CAS	

Negative Shock Simulation

- Monte Carlo Simulation
- Multiple negative shocks
- Uniform shock across deprivation levels
- Number of iteration, run-time and stabilization
- HHs, or individuals, are targeted based on the characteristics of target population in the latest data source (i.e. the updated surveys).

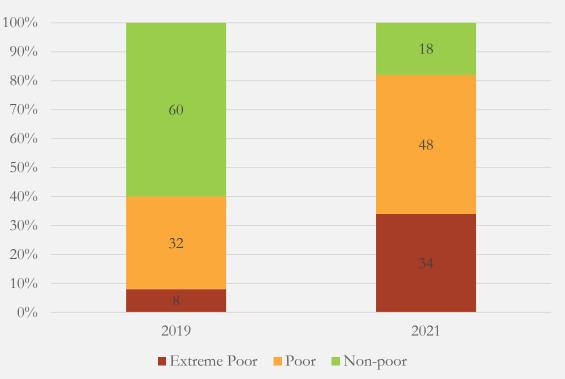


Impoverishments between 2019 to 2021

The latest survey at hand is for the year 2019, and the aim of this study is not only to compute the MPI for the base year, but also to forecast poverty measures going forward, more specifically to year 2021.

The base case is to randomly shock each indicator, by transforming the status of the non-deprived into deprived, in selected indicators.

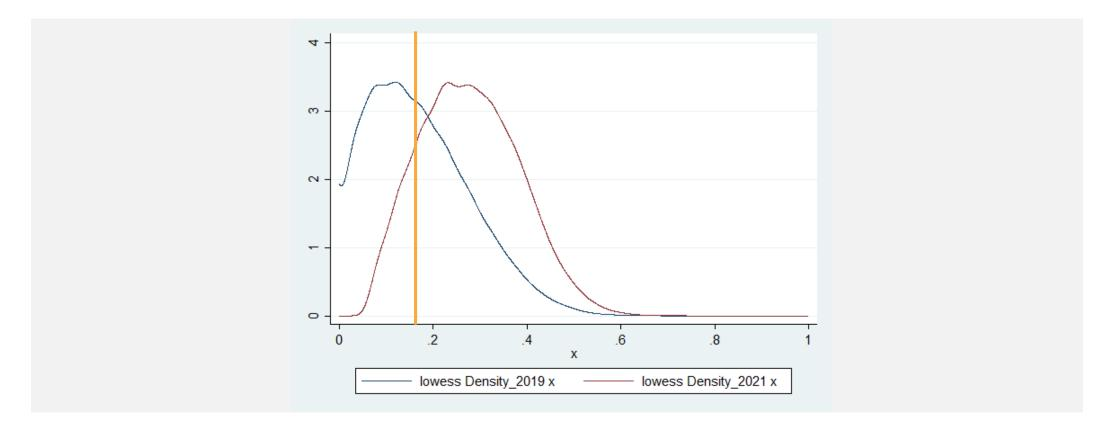
The magnitude of the shock is based on evidence from quick assessment surveys or on other objective metrics from specialized sources.



Changes in Multidimensional Poverty Headcounts Between 2019 and 2021

Deprivation Scores Distributions

2019 vs 2021



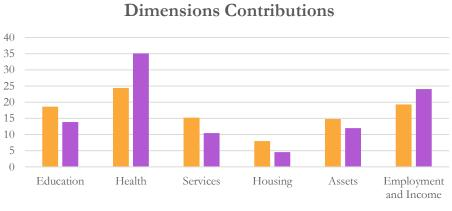
MPI	Poverty Headcount	Average Intensity	
0.112	41.1%	27.3%	

Lebanon 2019 : Lebanon 2019 - Final FW - reduced livelihood k=17%

Dimension (wears)	Indicator (array)	Indicator Weight	Uncensored Headcount Ratio	Deprived #	
Clucation (wyrwein)	GUF01 Access to Education (segmentation)	5.50%	A: 36.8%	HH is deprived if there is no school public, private elementary, complementary and secondary) within a 10 minutes wolk distance	
	CUF02 - Education Attainment (segmentan)	5.50X	4: 12.2%	Hinis deprived if all members aged 20+ are either. Not enrolled, Illiterate. Read and write. Pre-school, Elementary, Intermediary	
	GLF03 - School Attendance (segre-11.111)	5.56%	41 11.2X	HH is deprived if any member aged 5-19 is not oftending school (excluding members who completed secondary)	
Hoolth (wagewellen)	Cit/107 - Health Insurance (segmental)	6.90X	4: \$7.8%	HH deprived if any HH member has no health insurance coverage (excluding domestic workers - no data)	
	GLF08 - Access to Medication (wage=state)	5.50%	\$1.10.9%	HH deprived if any HH member needs regular medication and cal afford it (excluding domestic workers - no data)	
	GUF09 - Access to Medical Services (seign=1120)	5.50%	<u>20.84%</u>	HH deprived if any HH member needs medical services and can't afford it (excluding domestic workers - no dato)	
Services (wyzentani)	@UFII - Bioctricity(segretat)	427%	41 17.9%	Deprived if HH has no access to electricity or a generator	
	GUF12 - Drinking Water (mignetate)	4375	\$1 14.9%	Deprived if H4 uses non-improved drinking water or H4 uses bottled water and not emproved service water	
	(21193- Droinage (corperate)	437%	£1. 32.7%	HH is deprived if there is no occess to improved drainage technique	
	(211)4 - Waste Collection (corp.#1211)	4375	2: 6.6%	HH is deprived if gorboge is not disposed in containers or disposed of in containers inside the building which are emptied once a week or less	
🛢 Housing (way-easin)	(2015 - Type of Toilet Facility (sugredian)	5.50X	£1 0.4%	Heris deprived if HH has no taket in dwelling	
	CILFIG - Overcrowding (weight-taxed)	5.50%	\$2.15.3%	HH is deprived if there are more than 2 persons aged 10+ per room	
	CU17 - Type of Dwolling (wages (1.17)	5.50%	£1.2.8%	Deprived if the housing situation fits at least one of the following conditions: (i) home is a place other than a stand-stane house or apartment: (ii) ones is less than $30m2:$ (iii) it has a non-permanent floor	
📽 Assets (myronistra)	CUTE - Internet and ICT Assets (segre-tts)	437%	A: 46.75	He's deprived if it has no internet access and has neither a phone (fixed phone or cell phone), computer, iFod. TV, DVD, satellite dish	
	GLF19 - Mobility Assets (surger-201)	4.57X	4: 5.FX	HH is deprived if it has neither a car nor a motorcycle and do not have access to public transportation (ritimin)	
	GUF20 - Livelihood Assets (Reduced List) (magnetic)	4375	£: 0.7%	HH is deprived if it has neither a fridge, washing machine, air conditioner nor any water heater	
	(1157) - Hention Assets (4175	A. 8 m	An element of it has no function of the them elements	

2019-2020 comparative

	MPI	Average Intensity (A)	Poverty headcount (H)
2020	0.23	0.3	0.73
2019	0.11	0.27	0.41



■ 2019 ■ 2020 (estimates)

Simulation 3 – The Cases of Iraq, Palestine

- Dimensions/indicators of a multidimensional poverty index (MPI) should be modeled separately, with differentiated trends & impacts on MPI
- Deprivations in dimensions/indicators are linked by a joint-distribution function reflecting complementarities and overlaps
- The aim is to produce a realistic profile of development amid shocks
- The method helps States forecast multidimensional poverty under various scenarios for developmental shocks
- & help them formulate measures addressing the projected gaps

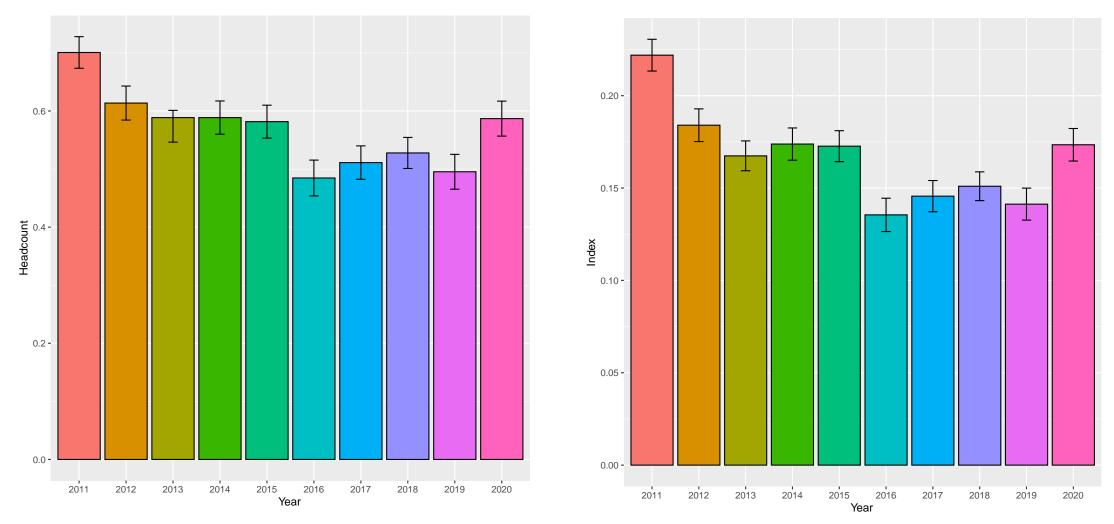
To apply the method, use:

- MPI framework & household survey microdata to estimate the joint distribution function of deprivations
- Aggregate trends from 2+ harmonized surveys & macroeconomic changes to estimate the effects of the shocks on the joint distribution function
 - Palestinian Expenditure & Consumption Surveys 2011, 2016; or Iraqi Multiple Indicator Cluster Surveys 2011, 2018

The results show that:

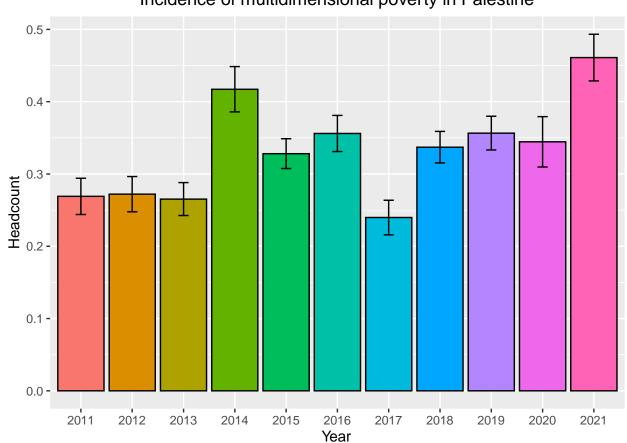
- The model reproduces the MPI values accurately in both years despite the 5-7 year window
- COVID-19 pandemic has set human development back by some 7 years.

Iraq

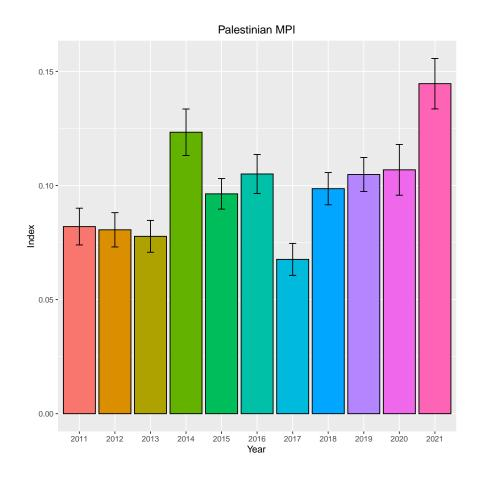


© Copyright ESCWA. All rights reserved. No part of this presentation in all its property may be used or reproduced in any form without written permission

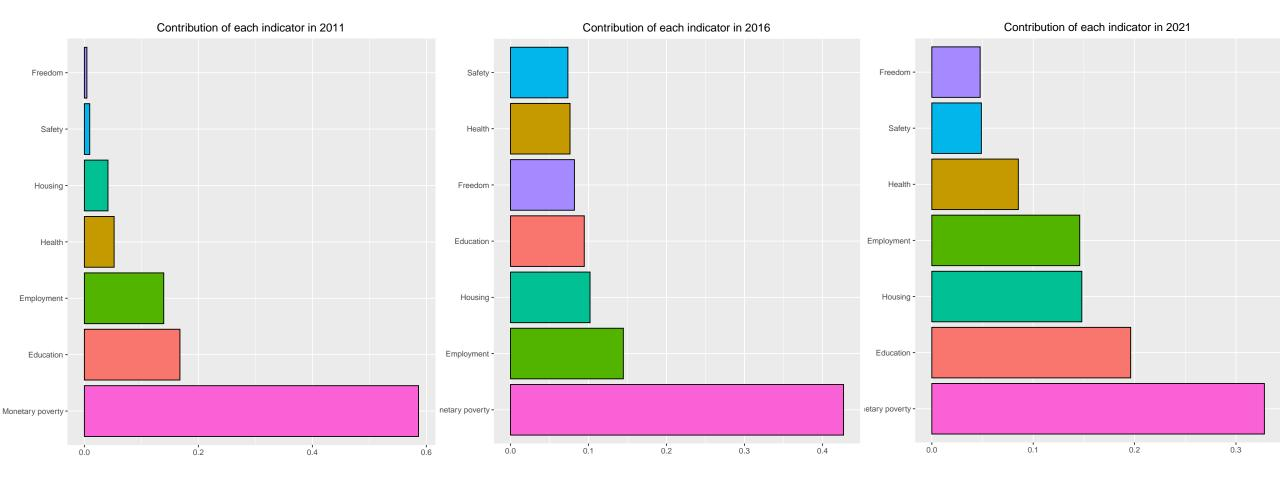
Palestine







Palestine Contribution of Indicators





Thank you